



The eight classic Cedar Impressions styles precisely recreate the timeless appeal of freshly sawn wood using authentic patterns and textures. Combined with the choice of 48 colors, the Cedar Impressions family of shingles and shakes offer exceptional beauty plus versatility to design your home to your distinctive taste.





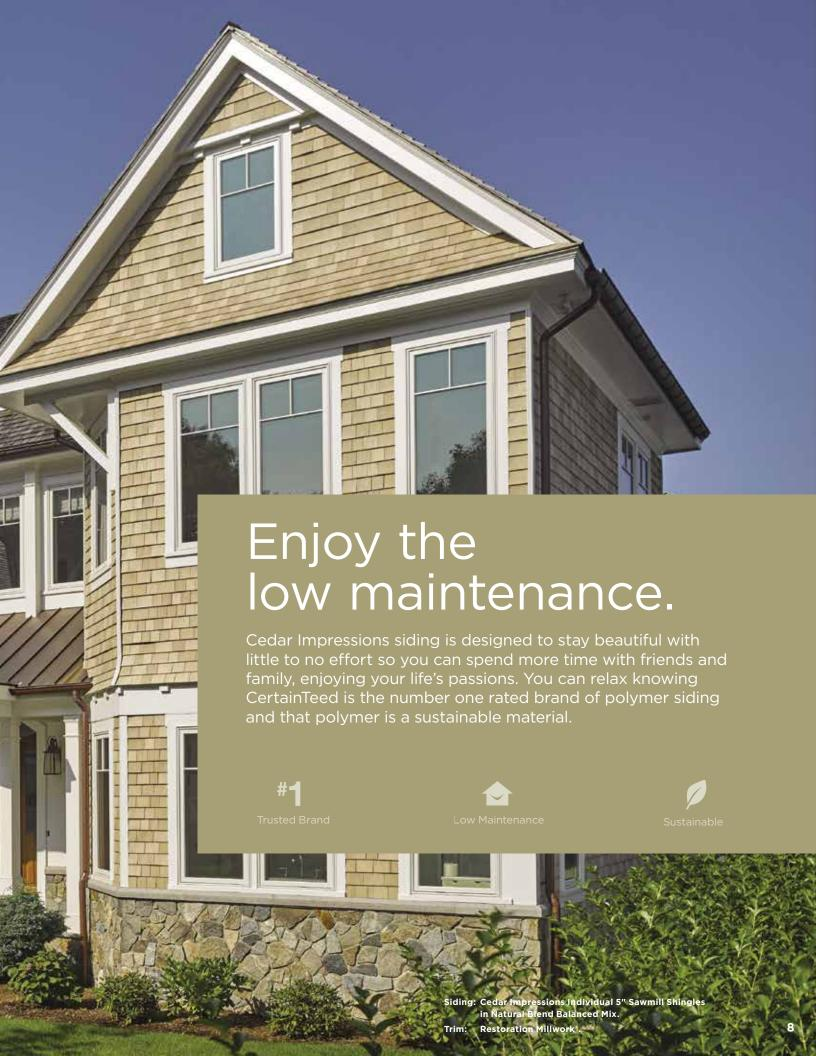












Light Maple	Flagstone	Colonial White	Espresso
Slate	Driftwood Blend - Light*	Cedar Blend*	Bermuda Blue
Cypress	Mountain Cedar	Cedar Blend - Light*	Rustic Blend*
CertainTeed is the ind why Cedar Impression spectrum. Choose fro		Brownstone	Natural Blend – Medium*
all with the highest co available anywhere. Co	olor it your way. If you page 23 for color tools	Wedgewood Blue	Midnight Blue
Rustic Blend - Medium*	Sterling Gray	Hearthstone	Natural Clay
Autumn Yellow	Charcoal Gray	Snow	Spruce
Seagrass	Natural Blend - Dark*	Sable Brown	Cedar Blend - Medium*



CertainTeed's Cedar Impressions Colors

32

16

48

solids

Ageless Cedar™ color blends coordinating trim colors

The Power of Color

Approximately 80% of what we absorb through the senses is visual, and color has the ability to distinctly influence our feelings and emotions in a unique way.

Interior color decisions are far easier than exterior color decisions

60%

consumers are highly confident in picking interior colors

40%

consumers are highly confident in picking exterior colors

When making exterior color decisions...

50% say "I trust my own visual instincts, my #1 influence."

40% say "Magazines, TV shows and design websites are one of my biggest influences."

10% say "Neighbors, contractors, architects and other sources are influences."

Today's intelligent homeowners

- Understand that colors must work with neighborhood style and architectural style of the home
- Want small "pops" of color to lend personality and exhibit their style
- Want color coordination with hardscapes and landscapes
- Want to stand out "tastefully"
- Seek a "cohesive character" for their home, but are often perplexed on how to achieve it

Choosing your color should be fun,

not intimidating. See pages 23-24 for helpful guidelines.

Note: Colors throughout this brochure are simulated. Consult product samples before making final selection.

Driftwood Blend - Medium*

Driftwood Blend*

Weathered Wood

Melrose

Rustic Blend - Dark* Buckskin Pacific Blue Granite Gray

Ageless Cedar[™]. Make time stand still.

FRESHLY CUT WHITE CEDAR

freshly cut white cedar, CertainTeed Natural Blend shingles are as close to nature as you can get.



INDIVIDUAL 5" SAWMILL SHINGLES

DAF

SINGLE 7" STRAIGHT EDGE PERFECTION SHINGLES

Natural Blend

O YEARS

1

Cedar Blend

Through Ageless Cedar color technology, CertainTeed Cedar Blend shingles provides the deep, warm tones of freshly cut red cedar.

FRESHLY CUT

RED CEDAR



IGHT MEDIUM DARK
INDIVIDUAL 5" SAWMILL SHINGLES

SINGLE 7" STRAIGHT EDGE PERFECTION SHINGLES

16 Color Blends*

CertainTeed's innovative Ageless Cedar Color Blends capture the appearance of natural Eastern White Cedar and Western Red Cedar at various life stages. They also enable the selection of unique, random color patterns for one-of-a-kind exterior designs. CertainTeed's Ageless Cedar Color Blends make time stand still, assuring that the shades and patterns chosen today will remain fresh and beautiful for a lifetime.

*Premium Colors

AGED WHITE CEDAR

CertainTeed's Driftwood Blend shingles provide the look of aged white cedar at its most beautiful stage.



INDIVIDUAL 5" SAWMILL SHINGLES

MEDIUM DARK

SINGLE 7" STRAIGHT EDGE PERFECTION SHINGLES

Driftwood Blend

3

4+

AGED CEDAR

CertainTeed Rustic Blend shingles capture the seasoned look of red cedar with a consistent weathering pattern that will not change over time.



Rustic Blend

LIGHT MEDIUM DARK

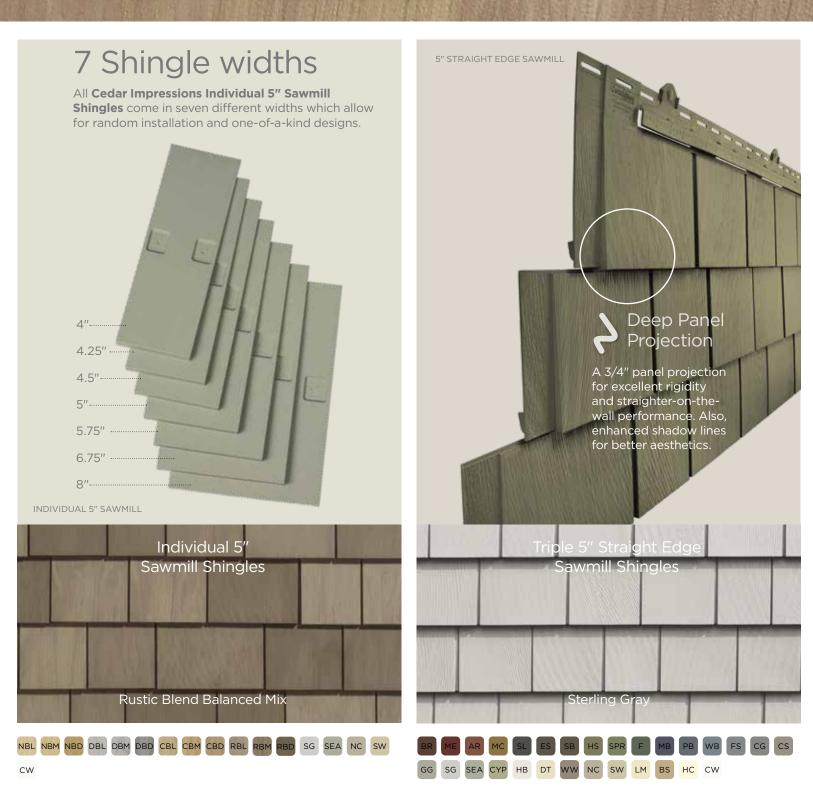
INDIVIDUAL 5" SAWMILL SHINGLES

SINGLE 7" STRAIGHT EDGE PERFECTION SHINGLES

Sawmill Shingles

Cedar Impressions Sawmill Shingles have molded textures and patterns that replicate the effect of saw blades on real cedar. This texture is reminiscent of cedar cut at sawmills from the earliest years of European settlement throughout New England.








Perfection Shingles

Cedar Impressions Perfection Shingles reflects a style once reserved for the finest homes. Clean edges and smooth lines complement the quiet beauty of the natural wood textures With a straight edge design, perfection shingles create a more refined look



SINGLE 7" STRAIGHT EDGE



Deep Panel Projection

A 3/4" panel projection for excellent rigidity and straighter-on-the-wall performance. Also, enhanced shadow lines for better aesthetics.





Spruce

CYP HB DT WW

NC SW LM BS HC AY

Double 7" Staggered Perfection Shingles



SEA CYP HB NC SW LM BS HC

CW

Single 7" Straight Edge Perfection Shingles Cedar Blend

SG SEA CYP NC SW CW

Single 6-1/3" Scallop Perfection Shapes Charcoal Gray CG SG CYP

NC SW CW

Single 6-1/3" Octagon Perfection **Shapes** Autumn Red

PB CG SG NC CW

Single 6-1/3" Half-Cove Perfection Shapes Vatural Clay

PB SG NC CW

SN CW

15



Rough-Split Shakes

Reminiscent of the days when cedar shakes were split by hand, Cedar Impressions Rough-Split Shakes dress a home in a rustic style that enhances a home's natural charm. The wood textures are deeper and more visible.







17



Maximum character. Minimum care.





A home sided with natural cedar shingles has a character all its own. But, this character comes with a price for upkeep. Continual expenditures of time and money will be necessary as wood ages and weathers. With Cedar Impressions Shingles and Shakes maximum character is maintained with minimum care, retaining consistent color and resisting mold and mildew.

Better than wood.

REAL CEDAR SHINGLES WEATHER

A home's exterior walls will be affected by weather patterns coming from the north, south, east or west. This can cause cedar shingles to weather inconsistently from one side of a home to another.

REAL CEDAR SHINGLES REQUIRE MAINTENANCE

Real cedar shingles must be stained or bleached to prevent discoloration. These treatments will need to be repeated over time. Cedar Impressions stays beautiful and consistent in color on all sides of the home and without continual maintenance.



Lower Cost

Higher Durability

Pest-Free



Cedar Impressions is better...

...for lasting quality.

The Cedar Impressions family of shingles and shakes is built to last. Extra thick siding panels have reinforced nail slots and molded locks to allow seamless and secure connections that withstand hurricane force winds. Ribs on the back of panels and shingles protect against warping, cupping or distortion. All Cedar Impressions products are manufactured from high-quality polymer materials in the U.S.A.



Reinforced nail slots for durability




CertiLock™ continuous hanger for secure connection



PanelThermometer[™] to ensure precise installation

...for color availability.







...for protection.

When installed with CertainTeed siding, CertaWrap™ Weather Resistant Barrier is the added layer of protection against air and moisture damage.

...for peace of mind.



Warranty

Cedar Impressions has a lifetime limited warranty.



Trusted Brand


CertainTeed siding is the brand preferred by building professionals and homeowners, from surveys conducted by national trade magazines. CertainTeed is an industry leader for over 100 years.



Sustainable

CertainTeed polymer siding offers significantly lower environmental impact than other cladding options.[†]

Based on life cycle assessment studies conducted through the National Institute of Standards and Technology (NIST)



Color and Design Tools www.certainteed.com/colortools

We can help

What is your color and design comfort level?

NOVICE

You are not sure about colors and are not sure where to start.

ColorCoach™

Gives you a virtual swatchbook to get started.



INTERMEDIATE

You understand color and enjoy experimenting with color combinations but aren't exactly sure which color direction you want to go.

COLOR VIEW® EXTERIOR STYLE & COLOR SELECTOR

Online

Mix and match colors and styles on a wide variety of pre-populated home styles to get ideas.



COLOR VIEW

You already know what colors

see how the products available

in your color theme will look together on your home.

you want to use, but would like to

DIY

EXPERT

Immediately begin designing by uploading a project picture and quickly mix and match products on your own project.



Pro OR

Have a photo of your home professionally masked in a few days so you can



visualize in ColorView tool.

Ageless Cedar[™] Blend-it[™] Tool

Explore Ageless Cedar Color Blend mixes of Cedar Impressions Individual 5" Sawmill Shingles.

View how Color Blends look on a home to help you choose your own one-of-a-kind design.



with your decisions.

Want More Ideas?



Look for color palette ideas in your surroundings, including landscaping, trees and gardens in your neighborhood and the larger area where you live. The colors you pick for your interior walls can also influence your exterior walls.

You may be inspired by your neighbors' color schemes, but it is a good idea to avoid copying them exactly and best to create your own unique combination that sets your home apart. In most cases, you want your home to fit in but not clash with nearby buildings.

You need to first consider the appearance of any features on the home that will remain unchanged and harmonize your siding color with them. This includes roofing, masonry, stone, stairways, doors, etc.

If your home's architectural style is very distinct (Colonial, Greek Revival, etc.) you will get best results if your color selection and treatment complements its original design.















CertainTeed products are designed to work together and complement each other in color and style to give your home a beautiful finished look.



