

METAL CEILINGS & WALLS FOR OPEN PLENUMS

✓ High Profile Series[™] Beams & Baffles



Create modern masterpieces with metal beams & baffles

From straight beams to precision angles to flowing curves, High Profile Series[™] metal ceilings and walls can transform open-plenum spaces into stunning sculptural creations.

Get linear looks with straight or angled baffles. Create movement with curved baffles. Achieve a vaulted look with joined A-frame beams. Or build one-of-a-kind works of art with custom creations. With Straight, Vertically Curved, Horizontally Curved and Frameworks profiles, High Profile Series metal beams and baffles offer an elevated design palette with which to create extraordinary ceilings and walls.

HIGH PROFILE SERIES BEAMS & BAFFLES FEATURE:

- Lightweight extruded aluminum construction with exacting fit and finish
- An array of standard sizes, profiles, colors, and finishes, plus custom options
- A variety of support options for versatile aesthetics and installations
- Seamless baffles up to 20 ft in length
- GREENGUARD Gold Certified, with low VOCs for improved indoor air quality



Modern curves, engaging textures, an array of colors

Designed for versatility

rget Center - Courtside | © Bob Perzel

FINISHING TOUCHES

Standard finishes in the High Profile Series include natural aluminum, wood-look, decorated masonry, black, and white. For the utmost design control, an array of premium custom colors can match any spec.

LAYERED LOOKS

Add depth to any ceiling or wall installation by installing beams and baffles into a mulitidimensional layered work of art.

COMPLETE CREATIVE CONTROL

High Profile Series products can be customized to any specification—both in size, shape, and color—for truly unique installations. Our expert in-house design support team can help meet design intent, optimize material cost, and reduce installation effort at every step of the process.

BEAM DIMENSIONS

• 4″ x 4

A variety of sizes are available across six different profile options:

Development Studio 66 LLC

Aero profile	Beam - Open
• 1-5/8″ x 6-3/8″	• 4″ x 4″
Sweep profile	Taper
• 1-3/4″ x 6-3/8″	• 1-1/2″ x 8″
Beam profile	Crescent
• 1-1/2″ x 4-3/8″	• 4″ x 6-3/8″
• 1-1/2″ x 6-3/8″	
• 1-1/2″ x 8-3/8″	
• 2″ × 4″	
• 2″ × 6″	
• 2″ × 8″	

High style meets high performance

Quick and easy installation is just as important as aesthetics it ensures your creative vision is realized accurately, on time, and within budget. Plus, High Profile Series[™] Beams help diffuse and disperse sound for enhanced acoustics.

High Profile Series[™] ceilings and walls offer a variety of support options—all of which are seismic rated—including traditional threaded rods, collapsible Unistrut[®] supports for easy accessibility, and aircraft cables for lower visibility.



Engineered for ease



Quick installation

Lightweight aluminum beams & baffles install by threaded rods, Unistrut® supports, or aircraft cables

*

Easy maintenance

Direct plenum access and integration with HVAC, electric, plumbing, and security systems



GREENGUARD Gold Certified

Recycled content for sustainability and no VOCs for improved indoor air quality




Fire-resistant materials U.S. Class A Fire Rated per ASTM E84

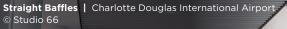






Capture the beauty of simplicity


When less means more in the design intent, turn to the clean parallel lines of **Straight Baffles** and add visual interest with color or realistic wood or masonry finishes.












Raise them high

Take the elevated style even higher with the soaring, vaulted look of **Frameworks** beams. Choose from straight and curved elements in smooth joins and hidden splices that fit together into screens, rafters, and an unlimited range of unique wall and ceiling elements.

Go with the flow

Horizontally Curved Baffles

create currents and pathways across the ceiling plane with playful, contemporary style in a seamless design. Go parallel for an orderly look or combine a variety of arcs and radii for a more organic effect.



Horizontally Curved Baffles | Accenture Atlanta | © Studio 66 LLC



Ceilings that **make waves** with **intriguing combinations** of curve arcs, radii, heights and profiles

Horizontally Curved Baffles | Jacobs Medical Center At Uc San Diego Health

Fascinate & undulate

-


ATT

© Taube Photography

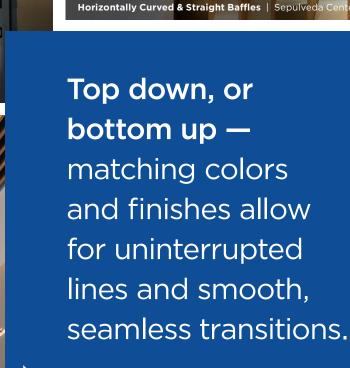
Achieve flowing wave-lake design gestures with Vertically Curved Baffles that give any open plenum space a sense of energy and movement. They're an ideal solution for elevated aesthetics in various indoor commercial applications.

Move from one plane to another, without skipping a beat

High Profile Series[™] Beams and Baffles make it possible to create one seamless aesthetic from ceilings to walls.









Discover a world of color & texture

A wide selection of rich colors and finishes await your imagination – including custom color matching. Matte and gloss finishes offer varied aesthetic options, and high-quality powder coating ensures colors and textures hold up over time. Plus, thanks to a unique film printing process, wood looks and decorated masonry options offer premium finishes with realistic textures and no repetition from beam to beam.

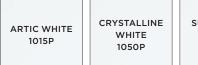
STANDARD PAINT COLORS

Cotton White Light reflectance (LR) Coefficient per ASTM E1264 & ASTM E1477: 0.81



WHITE FINISH OPTIONS

Powder-coat paint finish for Arctic White #1015P (Gloss 10-20); Crystalline White #1050P (Gloss 45-55); Supernova White #1085P (Gloss 80-90)



SUPERNOVA WHITE 1085P

CUSTOM COLORS

Premium custom colors.



DAYLIGHTING WHITE PAINT FINISH

Powder-coat paint finish offering LRV 96; non-glare, 3% low gloss finish. Certified by: Applied Technical Services, Inc. Test Report No. D233185. Test reports available by request.



BLACK FINISH OPTIONS

Powder-coat paint finish for Starless Black #5000P (Matte); Raven Black #5030P (Gloss 25-35); Sable Black #5060P (Gloss 65-75); Wet Glass Black #5095P (Gloss 90-95)







STANDARD WOOD VENEER OPTIONS

Real wood veneer (interior only). Formaldehyde-free, Class A composite panel. Note: This is a small subset of veneers available. Please contact your regional sales representative for client-specifc species and stains.



DECORATED WOOD-LOOK OPTIONS

Powder-coat paint finish (interior and exterior). Formaldehyde-free, Class A composite panel. This finish is recommended for exterior conditions.



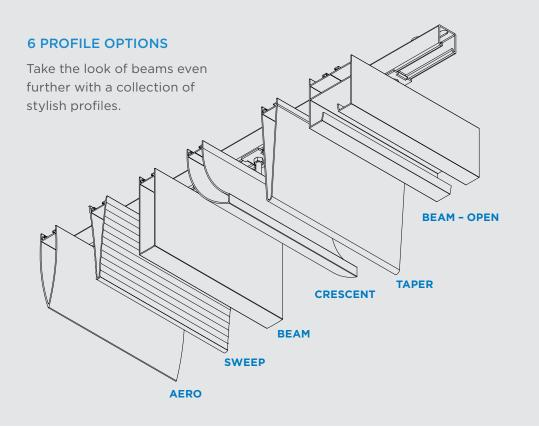
DECORATED MASONRY OPTIONS

Powder-coat paint finish (interior and exterior). Formaldehyde-free, Class A composite panel. This finish is recommended for exterior conditions.



The design within the details

Six profiles and various support options for limitless combinations of visuals.



SUPPORT OPTIONS

Our beams and baffles offer a variety of support options, including traditional threaded rods, collapsible Unistrut supports for easy accessibility, and aircraft cables for lower visibility.

Complete the look

Finish off exposed beam and baffle ends with endcap accessories.

Integrate High Profile Series[™] products with industry standard lighting, HVAC, and electrical systems for clean open plenum aesthetics.






Discover more beam and baffle solutions from CertainTeed Architectural. Our extensive portfolio of open plenum solutions includes metal, felt, wood and fiberglass.

visit www.certainteed.com/architectural





Discover what's possible with High Profile Series.™ Visit CertainTeed.com/metal-ceilings or call 800-233-8990.





learn more at CertainTeed.com/metal-ceilings



CertainTeed ARCHITECTURAL METAL • WOOD • FELT • FIBERGLASS & MINERAL FIBER • GYPSUM • SUSPENSION & INTEGRATED SYSTEMS 20 Moores Road, Malvern, PA 19355 800-233-8990 CertainTeed.com/Architectural